Name:	

Component 3

Written Exam Section A - 45 marks



Noughts and Crosses By Malorie Blackman Adapted by Sabrina Mahfouz

Produced by Pilot Theatre, first performed Derby Theatre February 2019

Component 3: Interpreting Theatre - Section A

Full Written examination: 1 hour 30 minutes

- 40% of qualification (30% for Section A)
- First exams 2024
- First teaching (to y10) 2022

This component requires learners to demonstrate their knowledge and understanding of how drama and theatre is developed and performed through the study of a performance text.

It is expected that learners will approach the study of the text practically as an actor, designer and director.

Section A includes:

- a series of questions assessing knowledge and understanding of an extract from the set text (30 marks)
- one question assessing knowledge and understanding of the wider text (15 marks)
- a clean copy (no annotation) of the chosen set text must be taken into the examination.

Section B: Live theatre review (10%)

VOICE

KEY TERMINOLOGY - Fill out the definitions

Pitch (can only be low or high)
Pace
Tone
Volume

Pause
Emphasis
Breath
Inflection (must be rising or falling)
Intonation(must be rising / falling or lilting)
Accent
Elongate

Diction

Vocal Qualities - add definitions to any you don't understand

Harsh	Cold	Assertive
Cheeky	Angry	Loud
Gentle	Persuasive	Deep
Sarcastic	Authoritative	Anxious
Abrupt	Soft	Submissive
Croaky	proud	Sly
Forceful	Hesitant	quivery
Seductive	Enthusiastic	Nasal
Firm	Grating	Shrill
KEY TERMINOLOGY - Fill Posture		
Gesture		
Stance		
Gait		

Expression_____

Facial

Mannerisms

Eye contact and eye	e line					
How you enter and e	exit the					
Poise						
Stillness						
Tension						
Physical posture, s	stance a	nd gait - add de	efinition	es to any you d	on't w	nderstand
Rapid Rushed Hasty Nervous Aggressive Twitchy	He Se Clo Slo	sitant cretive osed ow mpathetic	Pi M Co G Si	urposeful easured ontrolled entle mooth elaxed	<u> </u>	Strong Decisive Direct Energetic Jerky Wild
Facial Expressions	.					
Happy Cheerful Eager Seductive			Ar Di	earful nxious straught stressed		Vague Smug Defiant Sly
Eye Contact						
Direct Maintained Commanding		Accusing Strong Consistent		Dejected Avoiding None	1	Loving Weak Focused

Stage Space

Upstage Right	Upstage Centre	Upstage Left
Stage Right	Centre Stage	Stage Left
Daywata wa Biraht	Downstons Contro	Daywatana
Downstage Right Left	Downstage Centre	Downstage

AUDIENCE

Stage space is always taken from the point of view of the actor when they are **FACING** the audience.

Historically, stages were higher at the back than the front, this is called a **RAKE**, so when actors walked **TOWARDS** the audience they were walking **DOWN** stage.

Can you use correct terminology to describe these stage positions?









PROXEMICS - Showing relationships through the use of space

Friendly Isolated Warm

Distant Aggressive Rejecting

Tense Intrusive Relaxed

Shy Cold Defensive



For example:

I created friendly proxemics by placing my hand on their shoulder.



I created aggressive proxemics by pushing my face into theirs.



I created shy proxemics by turning my head away from them.

Can you choose 3 of the proxemics words and write your own sentences?

1)	 	 	
2)	 	 	
3)			

Stage Directions

A **STAGE DIRECTION** is **ACTION** the playwright includes in the text - it could be about an entrance or an exit, or it could be something the actors have to do. They are indicated in the text by the use of italics. See this example below from Noughts and Crosses

They awkwardly smile, laugh, SEPHY reads the message ad rolls her eyes SEPHY Mum again.

Combining Space and Stage Directions

One category you will be asked about is **SPACE** and **STAGE DIRECTIONS**. Here are some examples of how you can combine both.

- I would use friendly proxemics by running quickly to the other actor who would be standing downstage centre, and throwing their arms around them and hugging them tightly to show how delighted they are to see them after not being sure they were okay
- I would collapse dramatically into a chair that would be placed centre stage and sway gently to show the audience that Sephy is drunk, I would have close proxemics to callum to show that she is comfortable with him but also has a lack of personal space in this moment

Now have a go yourself.

Combine a description of stage space with some stage directions to show the following.

Act One (pg 21)
Scenario: Sephy and Callum are at the beach after Sephy has used a
racial slur at school
Act 2 (page 69) Jude runs in after Sephy and Callum have made love Jude thinks that Sephy is crying because Callum has forced himself on her.

Historical Context

Noughts & Crosses is a story that challenges our perceptions of race, power and truth.

A stage adaptation of Malorie Blackman's novel, the world of the Crosses and the noughts is reminiscent of Shakespeare's Romeo and Juliet. It's a modern-day tale of star-crossed lovers, race and violence. Adapted by Sabrina Mahfouz Produced by Pilot theatre company, First Performed at the Derby Theatre 1st February 2019.



THEMES

- Racism
 Class
 Inequality
 Discrimination
 Family
 - Terrorism/Extremism

Love

Give one example in the play where it shows each of these themes

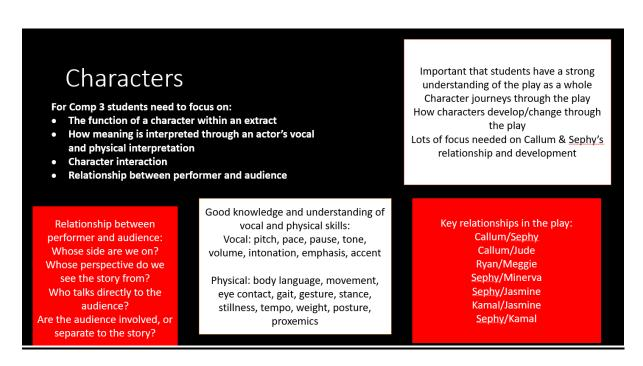
STYLE FORM AND STRUCTURE

- Episodic action taking place over many short scenes, different locations
- Storytelling theatre actors comment on action (direct address)
- Fluid scene changes fast moving, continuous action
- Minimal use of set and props
- Some naturalistic costumes and props
- Dystopia
- Aspects of tragedy (Romeo and Juliet)
- Some dialogue in verse Callum and Sephy's monologues
- Linear (generally)
- Elements of Brechtian theatre political focus, episodic, minimal design

SYNOPSIS

Noughts & Crosses follows the doomed love story of Sephy and Callum, two teenagers kept apart by bigotry, terrorism and injustice. Sephy is the Deputy Prime Minister's daughter from the powerful black ruling class, the Crosses, who falls for rebel Callum, a Nought, a white member of the underclass and the son of an undesirable agitator. The two have been friends since early childhood but their relationship grows ever more complicated as they come of age. Their desire to be together threatens family relationships and social expectations, as well as sparking a growing political crisis. Callum and Sephy are united by a shared sense of injustice as children, and separated by racial and political intolerance as they grow up. As Callum and his family become increasingly embroiled in the Liberation Movement rebellion, he and Sephy must weigh up what they truly mean to each other in a world that is determined to keep them apart

THE CHARACTERS



Character interpretations

Callum		
Sephy		
Jasmine		
Kamal		
Minerva		
Meggie		
Duan		
Ryan		
Jude		
oudo		
Lynette		
	_	

Example questions

1.

- i) You are going to perform the role of SEPHY Choose any one line from the extract which shows the character's motivation. [1]
- (ii) Describe the tone and pitch that you would use when speaking your chosen line. [2]
- (iii) Give one reason to explain your choice of tone, and one reason to explain your choice of pitch. [4]

2.

- i) Briefly describe the relationship between Nicholls and Albert in this extract. [2]
- (ii) Explain how the two actors could use stage space to communicate this relationship to an audience. [4]

DESIGNING NOUGHTS AND CROSSES

SET, STAGE FURNITURE & PROPS

SET KEY TERMINOLOGY - Fill out the definitions

lat
Proscenium Arch
pron
ilies / Flying
Sox Set
Shape
 faterials
_
Colour
exture

Naturalistic	
Atmosphere / Mood	
Era	

Glass	Rough	Silhouetted
Metal	Smooth	Subtle
Wood	Coarse	Tone
Hessian	Rippled	Hint
Sacking	Curved	Shade
Plaster Velvet Brocade	Pointed Rugged Angular Grainy Golden	Bright









What are the different locations in Noughts and Crosses, and which scenes are in them?

	Location	Scenes
1		
2		
3		

How to describe the key elements in this design

For Set always start with the biggest item

- · Describe the structure first saying that it is a box set
- Describe what is on the walls of the structure what texture, colour, pictures etc are on it
- Describe the entrances and exits and floor
- Describe large items such as sofas, beds, chairs, etc

Size - exactly how big is it?

Shape - what is the shape of it?

Material - what does it look like it is made of

Colour - what hue is it?

Condition - does it look new / old / stained - be exact

The Structure

Box Set - A box set is a set with a proscenium arch stage and three walls. The proscenium opening is the fourth wall. Box sets create the illusion of an interior room on the stage

Flats creating walls

Entrances & exits to the wings


The floor and the walls on stage

Large items on stage

ļ		
	AUDIENCE	
ı	Make a sketch and annotate the set for the Inn below	
	Make a sketch and annotate the set for the Inn below	7
	Make a sketch and annotate the set for the Inn below	
	Make a sketch and annotate the set for the Inn below	
	Make a sketch and annotate the set for the Inn below	
	Make a sketch and annotate the set for the Inn below	
	Make a sketch and annotate the set for the Inn below	
	Make a sketch and annotate the set for the Inn below	
	Make a sketch and annotate the set for the Inn below	
	Make a sketch and annotate the set for the Inn below	
	Make a sketch and annotate the set for the Inn below	
	Make a sketch and annotate the set for the Inn below	

AUDIENCE

Make a sketch and annotate the set for the **Salon Jaune** below



AUDIENCE

Add any notes you might have here You could be asked about EITHER Set OR Stage Furniture & Props

TASK - underline or highlight the important information below

Set - definition

 Set is all the structures that are placed on stage to create the "world of the play" - it also includes all the LARGE items of stage furniture such as beds, tables, chairs and chaise longues.

Props & Stage Furniture - definition

- Props are the objects held by actors during the performance and they help to convey the mood of the play, the individual taste of characters.
- Props can be split into 3 different categories: hand props such as money, pens and wine glasses; costume props such as fans - these need to match the costume, and personal props such as a cane or a mirror.
- Stage furniture includes all furniture on the stage and other objects that form part of the set, such as tables, chairs, chaise longues, beds and also any part of the set that the actors use to sit or stand on.

COSTUME KEY TERMINOLOGY - Fill out the definitions

Style
Period
Naturalistic
Representational
Symbolic
Character
Colour to show character trait
Texture
-abric
Break down
Costume props
=it
Embellishments

Silk Wool Fur Brocade Damask Tweed Cotton Tartan Satin Felt Lace	Embroidery Neckline Frills Ribbons Cinched Plunging Ruffles	Corset Epaulettes Bicorn Hat Fan Sash Hairstyles Moustache Beard Valenka (Hat) Riding Boots Headscarf Apron Uniform Cap Jacket Waistcoat	Dress	
		Suit		

Sound

SOUND KEY TERMINOLOGY - Fill out the definitions

Volume	 	 	
Sound Effect			
Speaker			
Diegetic			
Non- diegetic			
			
Live			

Pre-				
recorded				
D: ():				
Distortion				
_				
Echo				
Soundscape				
				
Naturalistic				
Music		 		
Incidental				
Incidental				
		 -		
				
Birdsong	Loud	Crescendo		
Horses	Distant	Diminuendo		
Hub bub	Unnerving	Harmonious		
Dripping tap	Deafening	Clashing		
	Off stage voices Exaggerated Atonal			
Crackling fire	Silence	Pitch		
Footsteps	Muffled	Pace		
	Location	Tone Spot aug		
	Climax Time period	Spot cue Visual cue		
	Symbolism	visual cue		
	Oyiiiboliaiii			

Sound Definitions

Sound

The sound designer can contribute to the overall effect of the production, by creating mood and atmosphere as well as supplying vital effects. There are three types of sound used in live production

• **Diegetic:** These are effects that are called for in the text as part of the performance - for example ringing phones, gunshots or footsteps. These

effects are also known as "spot cues" as they have to arrive very precisely on time.

Think - the characters **can** hear diegetic sounds.

- **Non-diegetic:** These are effects that enhance a scene, but are not realistically necessary to it. This might be a musical effect to underscore a scene not part of the reality on stage, but to send a signal to, or to produce an effect on the audience.
 - Think the characters on stage **CANNOT** hear non-diegetic sounds.
- **Incidental:** This is usually introductory pre-show, transitions, or play-out music or sound effects, there to create a mood or atmosphere before the play's action actually begins, to cover scene changes, or after it has finished. Interval music comes into this category.

The basic tools a sound designer works with are as follows:

- Volume: The volume of a sound (loud or soft) is a basic effect. You should
 consider the effect you want the volume to have on the audience. For
 instance, Clock chimes at the end of act two when Callum is being walked to
 his execution. These chimes could gradually get louder as he gets closer.
 This will build up tension for the audience.
- **Direction (speaker placement):** This is particularly important for diegetic sound, such as footsteps, as it needs to appear to come from the appropriate source. For example the sound of foosteps coming from a stage right speaker will indicate that that is where the character is.
- Sound quality: Sound may be manipulated to create different effects and atmospheres; distortion of sound may indicate disturbance in a character's mind.
- **Sound selection and creation:** Sounds (especially music) need to be carefully selected to enhance the play's atmosphere. Music can be very powerful in setting the atmosphere just before the play starts.

Sound Moments to Look For

1) INCIDENTAL - MUSIC BETWEEN SCENES Here are a few ideas for you - add your own to the blank spaces

Somber monotone bass between scenes	

2) DIEGETIC - SOUNDS / sound effects
Here are a few ideas for you - add your own to the blank spaces

Waves at the beach	bomb explosion	People running and shouting

3) NON-DIEGETIC SOUND - Atmosphere / impact Here are a few ideas for you - add your own to the blank spaces

White noise	Drone

Lighting

KEY TERMINOLOGY - Fill out the definitions

Beam			
Parcan	 	 	
Fresnel	 	 	
Profile	 	 	
Flood			
Spotlight	 	 	
Birdie	 	 	
Gobo	 	 	
Gel			

Barnd	oors							
	_	 						

Extra Terminology - add definitions to any you don't understand

Wash Special Halo Silhouette Flickering Shadow Diffused Source Practical	Colour Red Blue Sepia Purple Amber	Clinical Harsh Cold Warm Mood Atmosphere Time of day Highlight Location Aura Weather	Fade State Toplit Side light Snap Backlit Lantern Focused Isolate Direction Crossfade Blackout Intensity Projection
--	---	--	---

Recognising standard lighting kit

TASK 1:

1.

- 1. Look through the images of lanterns (the machines that create stage light) and the accessories that are used with them.
- 2. Read through the descriptions below the images of each different piece of lighting kit.
- 3. Match the lanterns and accessories to the description

TIP: Look at the lenses (glass across the front), the shape of the lantern and any levers etc that could be used to adjust the lantern.



26

2.









A. PARCAN - perhaps the most widely used lantern for concerts, nightclubs and touring productions.

It produces an intense, strong beam that can be coloured with a sheet of gel in front of the lens.

Because it is simple, lightweight and makes bright light, it is used to create strong colours and to cover large areas of stage. You need multiple lights to do this.

The lantern is similar to an old fashioned car headlight.

B. FRESNEL - pronounced "Fren-el" - this lantern creates some of the softest, most beautiful light that you can shine at a stage because the lens has ridges on it.

The fresnel gives you a soft, even light that you are able to change the spread over with a lever.

The shape of the light can be changed using barndoors.

C. PROFILE - lantern used to create a spotlight.

It has a long barrel and has one lever that can be adjusted to make the spotlight bigger or smaller.

Its focusing can also be changed with a second lever so that the edges of the spotlight become softer or harder.

- D. FLOOD LIGHT lantern used to light huge areas
 They create a strong flood of light that cannot be focused on one area.
 It is used for lighting large areas such as audiences.
 Can also be used to light backgrounds.
- E. BARNDOORS an accessory that you put in front of the light. Barndoors let you adjust the edge of the beam of the light. The doors are on either side and can open & close.
- F. BIRDIE a miniature lantern that's ideal for hiding in small parts of a set or along the downstage edge of the stage. It provides a surprisingly bright soft-edged pool of light. Although the beam is sometimes unevenly spread, the benefits of having light where no normal lantern can go are massive.

Image No	Description letter	Why did you choose that? Justify your choice.
1		
2		
3		
4		
5		
6		

TASK TWO:

Can you now go through and highlight or underline the most important parts of each description.

Once you've been through the answers, you can use your highlighting to revise what you've learnt about lighting equipment.

TASK THREE:

Watch the video https://www.youtube.com/watch?v=IAR-0hYzejE about fresnel lanterns and other lighting information

Then, answer the questions below.

- 1. 0:25 A fresnel is an example of a wash light. What does the presenter say about a wash of light?
- 2. 0:49 What effect do the circles cut into the lens of a fresnel have on the beam of light?
- 3. 1:14 What is the name of the accessory which adds colour to the beam?
- 4. 1:23 Can you change this accessory to another colour in the middle of a performance?
- 5. 3:57 What effect does closing the barndoors have on the beam of light?
- 6. 5:25 To make a wider beam of light, which do you need to move the light?
- a. closer to the lens?
- b. further in towards the back of the lantern fixture?

Lighting Angles

Backlighting creates silhouettes or a halo around someone



Up lighting - an unusual effect which distorts physical features and creates severe shadows.




Front lighting/down lighting is commonly used to create natural effects such as sunlight or street lamps



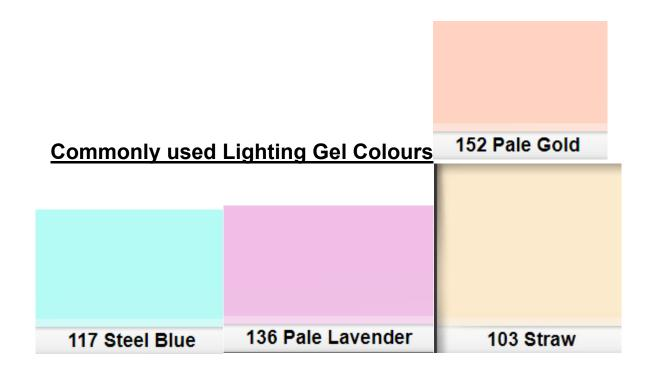
Side lighting can imply something coming from off stage, a different location or can create unusual shadows for atmosphere.





Lighting Tools







R69 Brilliant Blue G245 Light Red

Lighting Really Important Words

Fade - slowly bring in or take out a lighting element - to present a sunset or a gradual change in atmosphere/ tension - to draw your eye to a different location on stage.

Snap - sudden change in light - creates surprise/tension - quick change in scene or location - moment of direct address.

Snap blackout - all the lights on stage cut at once - often signifies the end of a scene or act - creates suspense / tension

Fade to black - all the lights on stage fade gradually - leaves a ghostly image in front of the audience / allows a moment to "settle"

Crossfade - changing gradually from one lighting state to another

Lighting Moments to Look For

General wash - the lighting that covers the whole stage / area for a particular scene - it sets the atmosphere / mood of the moment. It takes MORE than one light.

Backlighting - creates suspense by creating a silhouette or halo - you can't see the person - look for moments when people enter or exit a room.

Spotlight - a light that is used to create an isolated spotlight to add focus or importance to a moment, a character or an object.

Follow Spot - a spotlight that is operated by a person behind (or above) the audience that allows the spotlight to follow a person around a stage / keeping the focus on them even when they are moving.

Side-lighting - a light that comes from the wings (stage left or stage right) could be used to shine through a window, showing the time of day / time passing.

Can you th	ink of	any more	here?
------------	--------	----------	-------

TOP TIPS

- Answer as a DESIGNER "I would design the element of"
- Always mention the location
- Choose your element wisely, depending on the extract
- · Use as much key terminology as possible

- Make sure your descriptions are detailed
- Always mention how your choices "enhance the production"
- Always have a quote from the text and an interaction from the actor

NOUGHTS AND CROSSES DESIGN

- End on stage
- Set and costume designed by Simon Kenny
- Lighting designed by Joshua Pharo
- Sound designed by Arun Ghosh and Xana

Set Design

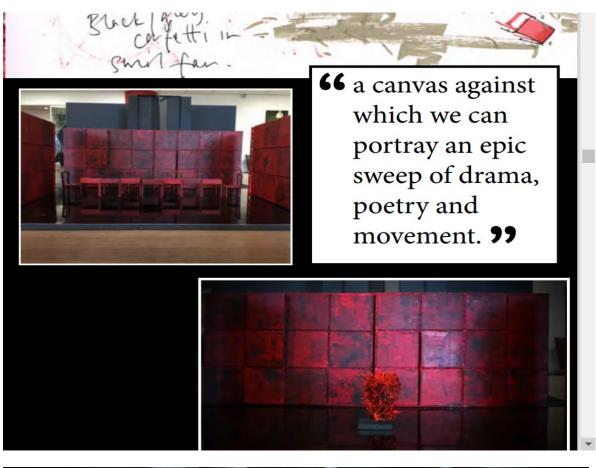
Simon Kenny

"In her brilliant book **Noughts & Crosses**, Malorie Blackman offers us a vision of a world that looks a lot like the one we live in, but with a crucial social difference – it's recognisable but strange, familiar but different. It could be now, but it's not quite. This became key in designing the world onstage – I wanted to create a world that we absolutely recognise and understand, but somehow isn't quite what we expect.

While researching online, we came across some extraordinary and strange pictures created by artists working with infrared photography. These uncanny photos of modern cities around the world seem completely normal apart from one thing – all the greenery is captured as red. The sky is blue, the buildings are made of bricks, the bridges of metal, but the trees are red. This became our way into the world of the play – familiar, but different.

Rather than a series of rooms, we have a simple, abstract space and minimal furniture which we can use to represent any location we need – a canvas against which we can portray an epic sweep of drama, poetry and movement. As the story unfolds and reveals itself, so too does the set."

Simon Kenny, Designer






Lighting design

Joshua Pharo

- · Clear delineated boxes of light
- · Lit from above
- · Stark, harsh and cold
- · Row of footlights (warm) for faces
- Used to create locations for example one half of the stage lit, to create square of light to represent toilets
- · To create tension in explosion scene
- To create the effect of a helicopter search light
- Mostly white lighting throughout
- Warmer white for Hadleys
- Colder white light for McGregors





Costume design

- Naturalistic
- Contemporary
- Reflecting the age and status of the characters
- The bold colour used in the Crosses costumes were "bright and jewel like in their wealthy fabrics: the Noughts faded and wrung out"
- The red colour scheme of the set is echoed in the uniforms –Heathcroft School, prison unform, court uniform and Liberation Militia.
- Liberation Militia camouflage in red, white and black
- Symbolism in the use of red power, status, love, lust, blood, hate, anger?
- Callum and Sephy have significant costume changes in act 2 – reflection of age, changes they have gone through

Sound design

Used to create locations

- eg sound of seagulls and sea the beach
- Tinkly, light electronic music the shopping centre

Used to create tension and change/create atmosphere

The bomb explosion in the shopping centre – high pitched drone SFX, distorted static sound, loud volume building to crescendo

Recorded interrogation voices after Callum is arrested over the bomb

SFX used throughout court scene as a constant source of tension and atmosphere – percussive sounds resemble heartbeat

Low drone SFX as Callum walks to execution

Soft, hopeful SFX after birth of Callie-Rose

Practice question (15 mark)

Design

As a designer, describe how you would stage one extract from the play. [15]

In your answer refer to:

- · the original staging
- your choice of stage and production style
- your choice of set
- your choice of lighting ideas

CHECKLIST

POINT = What element of costume/ staging/ set/ stage furniture & props / lights/ sound are you using?

EVIDENCE = Really **detailed description** of what you would as a designer would do and, using lots of key terminology and an **ACTOR INTERACTION**- how do you interact with other actors, how do the actors interact with the design features

EXPLANATION = Why would you ask them to do it that way.

EFFECT = impact on the audience.

MARKS & TARGETS for 1

Date	Focus of Question	Extract - Page Numbers	Mark	Target	Achieved
-					
		-			

MARKS & TARGETS for 2

Date	Focus of Question	Extract - Page Numbers	Mark	Target	Achieved
		39			

MARKS & TARGETS for 3

Date	Focus of Question	Extract - Page Numbers	Mark	Target	Achieved
	1		1	1	
				-	